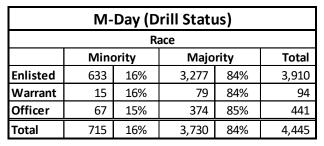
Army National Guard Full-Time Force

ARIZONA



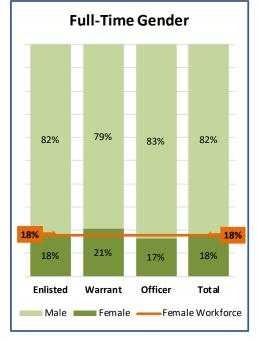
	Gender						
	Fem	Total					
Enlisted	727	19%	3,183	81%	3,910		
Warrant	7	7%	87	93%	94		
Officer	50	11%	391	89%	441		
Total	784	18%	3,661	82%	4,445		

Ethnicity						
	Hisp	Hispanic Non-Hispanic				
Enlisted	1,142	29%	2,768	71%	3,910	
Warrant	9	10%	85	90%	94	
Officer	47	11%	394	89%	441	
Total	1,198	27%	3,247	73%	4,445	

Note: M-Day force excludes Title-32 Technicians



	Minority	Majority	Total
Enlisted	67	599	666
Warrant	10	92	102
Officer	14	113	127
Total	91	804	895



	Female	Male	Total
Enlisted	119	547	666
Warrant	21	81	102
Officer	21	106	127
Total	161	734	895

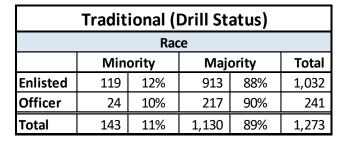
	Full-Time Ethnicity							
	72%		83%		90%		76%	27%
21%	28%		17%		10%		24%	21%
	Enlisted Warrant Officer Total Non-Hispanic Hispanic Hispanic Workforce							

		Non-	
	Hispanic	Hispanic	Total
Enlisted	188	478	666
Warrant	17	85	102
Officer	13	114	127
Total	218	677	895

Source: RCMS-G FY21 Q1

Air National Guard Full-Time Force

ARIZONA

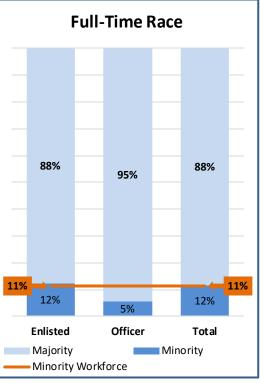


Gender					
	Female Male				Total
Enlisted	246	24%	786	76%	1,032
Officer	36	15%	205	85%	241
Total	282	22%	991	78%	1,273

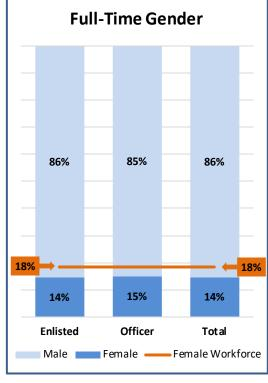
Ethnicity						
Hispanic Non-Hispanic Tota					Total	
Enlisted	412	40%	620	60%	1,032	
Officer	24	10%	217	90%	241	
Total	436	34%	837	66%	1,273	

Note: Traditional force excludes Title 32 Technicians

Source: MILPDS FY21 Q1



11% 12% Enlist Majo Mino	5% Sted Officer		11% 12% Total rity
	Minority	Majority	Total
nlisted	147	1,041	1,188
Officer	8	139	147
otal	155	1,180	1,335



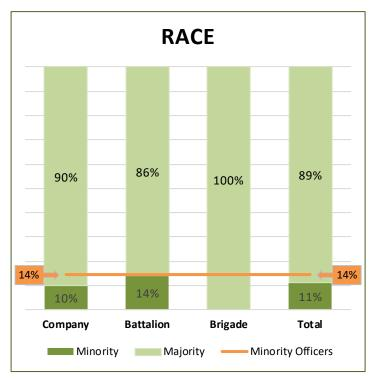
	Female	Male	Total
Enlisted	171	1,017	1,188
Officer	22	125	147
Total	193	1,142	1,335

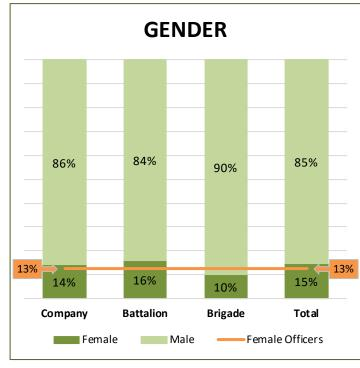
Full-Time Ethnicity					
59%		84%		62%	
36% ->					36%
41%				38%	
		16%			_
Enliste	d	Officer		Total	
Non-Hispanic Hispanic Hispanic Workforce					

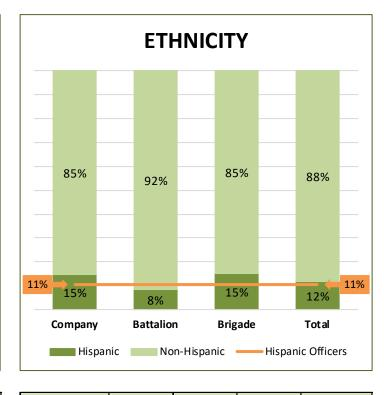
		Non-	
	Hispanic	Hispanic	Total
Enlisted	483	705	1,188
Officer	24	123	147
Total	507	828	1,335

Note: Full-time force includes AGRs and Technicians

ARNG Commander Pipeline State: Arizona







	Company	Battalion	Brigade	Total
Minority	14	20	-	34
Majority	128	123	20	271
Total	142	143	20	305

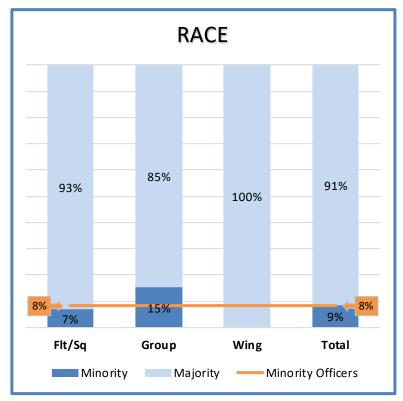
	Company	Battalion	Brigade	Total
Female	20	23	2	45
Male	122	120	18	260
Total	142	143	20	305

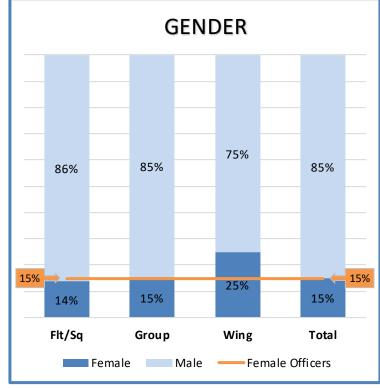
	Company	Battalion	Brigade	Total
Hispanic	21	12	3	36
Non-Hispanic	121	131	17	269
Total	142	143	20	305

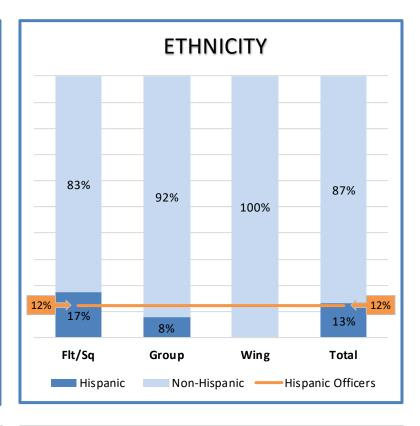
Note: Minority = Non-White, Majority = White

Source: RCMS-G FY21 Q1

ANG Commander Pipeline State: Arizona







	Flt/Sq	Group	Wing	Total
Minority	2	2	-	4
Majority	27	11	4	42
Total	29	13	4	46

	Flt/Sq	Group	Wing	Total
Female	4	2	1	7
Male	25	11	3	39
Total	29	13	4	46

	Flt/Sq	Group	Wing	Total
Hispanic	5	1	-	6
Non-Hispanic	24	12	4	40
Total	29	13	4	46

Note: Minority = Non-White, Majority = White

Source: MILPDS FY21 Q1